
CraftCan Go Canning Line



The CraftCan Go is the only machine in its class that can switch between atmospheric and counter pressure filling. This filling flexibility gives companies the freedom to expand into high-carb beverages without purchasing a new canning line. Its compact design and mobility are additional enhancements that set this unit apart from the competition.

Another advantage of the CraftCan Go is its single-user operation. The physical layout and the infeed/outlet accumulation allows one person to load cans, make adjustments to the HMI, and pack off. Whether you are packaging a low-carbonated beverage or something with a high volume of CO₂, the CraftCan Go will get the job done.



Fills up to 15 CPM Atmospheric or 10 CPM Counter Pressure

CraftCan Go Canning Line

General Specifications

- Atmospheric: Up to 15 CPM (based on 12 oz can)
- Counter pressure: Up to 10 CPM (based on 12 oz can)
- 64.37" L, 42.35" W, 124.2" H
- 110-120 V, 60 Hz, 12 A
- Other voltages available

Your Complete Package

Each CraftCan Go Canning Line that leaves our facility carries UL certification and an industry-leading five year limited warranty on the metal and welds. In addition to a comprehensive spare parts inventory, you'll receive superior customer support from our team in Lincoln, Nebraska with any ABE purchase.

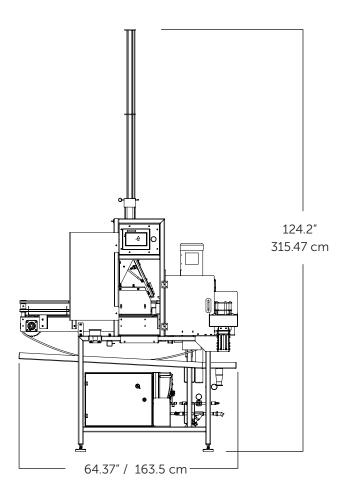
Compatible Cans/Lids

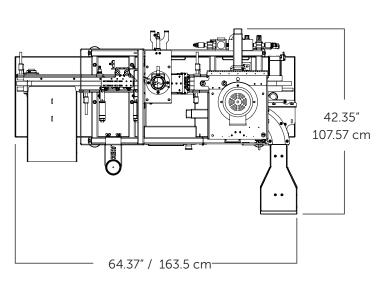
- Standard US sizes: 12 oz, 16 oz, 19.2 oz (Ask about 24 oz options)
- International sizes: 330 ml, 355 ml, 375 ml, 440 ml, 500 ml, 568 ml
- Slim/Sleek: 250 ml slim, 8 oz sleek, 12 oz sleek
- Lids: CDL-E, CDL-W, CDL+, SuperEnd, SuperEndDA+, B64, ISE

Compatible Products

- Feed Tables
- TailGator Can Feed System
- Twist Rinse or Z-Rinse
- LabelMax Labeling Systems
- AutoPak Can Carrier







ABE Equipment reserves the right to change specification without notice. All specifications are approximate. ©2022 ABE Equipment

